

Type 1220 General Service Pressure Gauge Available With *PLUS!*™ Performance Option



- Available in 41/2", 6" and 81/2" dial sizes
- Solid-front style
- Lower or back connect
- PLUS!™ Performance Option:
 - Liquid-filled performance in a dry gauge
- Fights vibration and pulsations without liquid-filled headaches

The Ashcroft® Type 1220 is a versatile general service gauge. The phenolic case resists many corrosive environments and is available in three dial sizes. Lower and back connections allow the gauge to be used for many installations.

TEMPERATURE LIMITS												
	Ambient	Process	Storage									
Drv	-20/200°F	-20/250°F										
ыу	(-29/93°C)	(-29/121°C)	(-40/121°C)									

Note: Other than discoloration of the dial and hardening of the gasketing that may occur as ambient or process temperatures exceeds 150°F, non-liquid-filled gauges with standard glass windows, can withstand continuous operating temperatures up to 250°F (121°C). Accuracy at temperatures above or below the reference ambient temperature of 68°F (20°C) will be affected by approximately .4% per 25°F (4°C). Gauges with welded joints will withstand 750°F (450°F (232°C) with silver brazed joints) for short times without rupture, although other parts of the gauge will be destroyed and calibration will be lost. For continuous use and for process or ambient temperatures above 250°F (121°C), a diaphragm seal or capillary or siphon is recommended.

PRODUCT SPECIFICATIONS

Model No.: 1220

Accuracy: 1% full scale (Grade 1A,

ASME B40.100)

Ranges: Vac., compound to 30,000 psi
Dial Size: 4½," 6" and 8½" diameter

Case Material 4½" Black phenolic, solid front and Style: 6" Black polypropylene, solid front 8½" Black aluminum, solid

front

Weather

Protection: Dry Case: IP54

Ring: Threaded reinforced black

polypropylene

Window: Glass

Dial: Aluminum, white background, black figures and intervals.

Pointer: Micrometer adjustable

Movement: Rotary, 400 SS

Bourdon Tube C510 Phos. bronze/brass (A) Socket: 316L SS/316L SS (S)

316L SS/316L SS (S) K Monel/ Monel (P)

Connection

Size: 1/4", 1/2" NPT

Connection

Location: Lower or back

OPTIONAL FEATURES

PLUS!

Performance: XLL
Hermetic Seal: H
Flush Mounting

Ring: X56 (4½" Case)

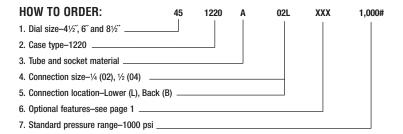
Receiver Gauge: XPR

Shatter Proof

Glass Window: XSG Acrylic Window: XPD Set Hand: XSH

Maximum

Pointer: XEP

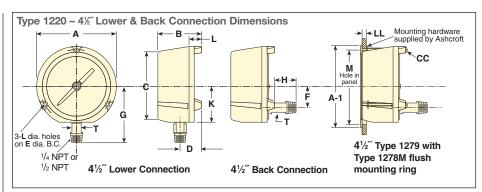




Type 1220 General Service Pressure Gauge Available With *PLUS!*™ Performance Option

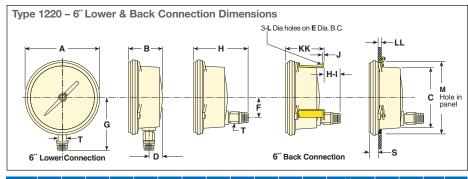
STANDARD RANGE TABLE*

Pressure											
psi	kg/cm2 - bar	kPa									
0/15	0/1	0/100									
0/30	0/1.6	0/160									
0/60 0/100	0/2.5	0/250									
0/160	0/4	0/400									
0/200	0/6	0/600									
0/300 0/400	0/10	0/1000									
0/400	0/16	0/1600									
0/800	0/25	0/2500									
0/1000	0/40	0/4000									
0/1500 0/2000	0/60	0/6000									
0/3000	0/100	0/10,000									
0/4000	0/160	0/16,000									
0/5000	0/250	0/25,000									
0/6000 0/7500	0/400	0/40,000									
0/10,000	0/600	0/60,000									
0/15,000	0/1000	0/100,000									
0/20,000		,									
Vacuum 30 in./0 in.Hg	-1/0	-100/0									
Compound 30 in.Hg/15 psi 30 in.Hg/30 psi 30 in.Hg/60 psi 30 in.Hg/100 psi 30 in.Hg/150 psi 30 in.Hg/300 psi	-1/0/1.5 -1/0/3 -1/0/5 -1/0/9 -1/0/15 -1/0/24	-100/0/150 -100/0/300 -100/0/500 -100/0/900 -100/0/1500 -100/0/240									

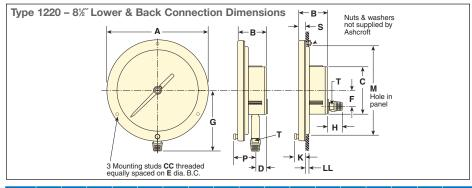


Dial Size nches	A	В	С	D	E	F	G	н	J	L	т	v	Weight (lbs)
4½	5 ¹³ / ₁₆ (148)	3% (86)	5½6 (129)	1% (41)	5% (137)	1% (41)	3 ¹⁵ / ₁₆ (100)	³ / ₄ (20)	1 (25)	.218 (6)	5% (16)	2% (67)	2½

Type 1278 Flush Mountin Gauge Type	g Ring A-1	M	СС	ш
4½"Types 1279 & 1379	6 (152)	5% (136)	#10-24	½ - ½ (3)-(8)



Dial													LL					
Size Inches	A	В	С	D	E	F	G	Н	H-1	J	KK	L	Min.	Max.	M	S	Т	Wgt. (lbs)
6	6% (163)	2 ⁷ / ₁₆ (62)	4¾ (120)	7/8 (22)	5% (137)	1% (42)	3 ¹⁵ / ₁₆ (100)	4% (116)	4% ₂ (109)	5/64 (2)	2 ¹ / ₁₆ (69)	.218 (6)	½16 (2)	½ (13)	6 (152)	1½16 (17)	5% (16)	6



ı	Dial Size Inches	A	В	С	D	Е	F	G	н	к	М	Р	s	т	U	СС	ш	Weight (lbs)
	81/2	10½6 (257)	2% (73)	4¾ (121)	1½6 (27)	95% (244)	1% (41)	6 (152)	1% (35)	1½ (27)	9 (229)	21/8 (54)	% (16)	% (16)	³ / ₄ (19)	1/4-20	½-½ (3)(13)	4½



Type 1220 General Service Pressure Gauge **Available With PLUS!™ Performance Option**

BOURDON	BOURDON SYSTEM SELECTION														
Ordering Code Conn.(2)	Bourdon Tube & Tip Material(1) (all joints TIG welded except "A")	Socket Material	Tube	Range Selection Type	NPT Conn. ⁽²⁾										
А	Phosphor Bronze Brass Tip, Silver Brazed	Brass	C-Tube	12/1000	1/4										
S	316 stainless steel	316 stainless steel	C-Tube	12/1500	1/4										
3	310 stainless steel	310 Stairiless Steel	Helical	2000/20,000	1/2										
P(4)	K Monel	Monel 400	C-Tube	15/1500	1/4										
	KWONG	IVIOTICI 400	Helical	2000/30,000	1/2										

⁽¹⁾ For selection of the correct Bourdon system material, see the media application table.
(2) Optional connections available: ½ NPT where ¼ NPT is standard, ¼ NPT where ½ NPT is standard.
(3) Single-scale and dual-scale ranges available.
(4) 6" and 8½" dial not available with monel system.