

Model CXLdp Differential Pressure Transmitter









APPLICATION

Low-pressure measurement for building energy management and comfort control


FEATURES

- Rugged ABS package capable of DIN rail or standard panel mounting
- LED power status indicator to assist in trouble shooting or quickly locating the instrument on a duct
- Detachable Euro style terminal block reduces wiring errors and field wiring time
- 19 standard pressure ranges all capable of withstanding 15 psi without damage or calibration change
- Digitally compensated, 0.4% Span and 0.8% Span accuracy models
- NIST traceable
- · Board level, no housing, options

The Ashcroft® CXLdp transmitter uses the patented Ashcroft Si-Glas™ variable capacitance sensor. This MEMS sensor provides extraordinary sensitivity and long term stability. New digital compensation is accomplished using a highly reliable application specific integrated circuit (ASIC).

Featuring a highly reliable variable capacitance sensor using the patented Ashcroft® SiGlas™ sensor. This ultra-thin single crystal diaphragm provides inherent sensor repeatability and stability.

SENSOR CROSS SECTION



The silicon diaphragm sensor has no glues or other organics to contribute to drift or mechanical degradation over time.

PERFORMANCE SPECIFICATIONS

Ref. Temperature: $70^{\circ}F \pm 2^{\circ}F (21^{\circ}C \pm 1^{\circ}C)$

Accuracy Class (Span): $\pm 0.8\%$ or $\pm 0.4\%$ Includes non-linearity, hysteresis, non-repeatability,

zero offset and span setting errors.

Stability - Max. Change

(**Span/year**): ≤0.25% ≤0.25%

Standard Ranges (Inches W.C.) Unidirectional Ranges:

Differential

 O/0.10
 O/0.75
 O/2.50
 O/10.00

 O/0.55
 O/1.00
 O/3.00
 O/15.00

 O/0.50
 O/2.00
 O/5.00
 O/25.00

Bidirectional Ranges:

Compound

±0.10 ±0.50 ±2.00 ±10.00 ±0.25 ±1.00 ±5.00 ±15.00

Response Time: 250 msec

ENVIRONMENTAL SPECIFICATIONS Temperature Limits:

Storage -40 to 180°F Operating +0 to 160°F Compensated Range +35 to 130°F (10-95% R.H. non-condensing)

Temperature Coefficients:

Zero & Span ±0.03% Span/°F

CE Marked: Per DoC

EMC Directive 2004/108/EC

IEC/EN 61326-1:Edition 1.0 Industrial

IEC/EN 61326-2-3:Edition 1.0 Annex BB Industrial

FUNCTIONAL SPECIFICATIONS

Overpressure Limits:

Proof Pressure 15 psid Burst Pressure 25 psid Max. static line pressure 25 psi

Mounting Position Effect: ±1%/g (lowest range) **Note:** Calibration in vertical position is standard

ELECTRICAL SPECIFICATIONS

 Voltage Output:
 Supply Voltage:
 Supply Current:

 4-20mA (2 wire)
 12-36 Vdc
 21.5mA

 0-5 Vdc (3 wire)
 11.5-36 Vdc
 4.5mA

 0-10 Vdc (3 wire)
 14-36 Vdc or 24 Vac
 6mA

Output signal is independent of power supply changes Reverse Wiring Protected

Zero and Span Adjustment:

Externally accessible Zero: ±5% F.S. Span: ±5% F.S.

PHYSICAL SPECIFICATIONS

Pressure Connections:

1/4" brass barbed fittings 1/8 NPT Female brass

Electrical Connection: Euro style pluggable terminal

block accepts 12-26 gauge wire

Enclosure: NEMA Type 1 Fire-retardant ABS

(meets UL 94-5VA)

LED visual indicator standard

Weight: Approx. 2.5 oz

Media: Clean, dry and non-corrosive gas **Mounting:** Threaded fastener and 35mm DIN rail

mount standard.

Option: 1/2" plenum/conduit mounting bracket and

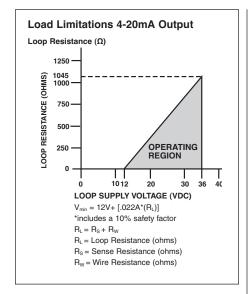
cover kit (order part #101A213-01)

XRH: (9 point NIST Calibration Certification)





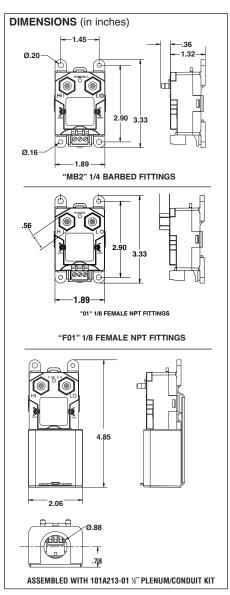
Model CXLdp Low Pressure Differential Transmitter





Standard DIN rail mount

Optional 1/2" plenum/conduit kit



How To Order

